Original article:

HYPOXIA-INDUCIBLE FACTOR (HIF)-3α2 SERVES AS AN ENDOTHELIAL CELL FATE EXECUTOR DURING CHRONIC HYPOXIA

Maciej Jaśkiewicz¹, Adrianna Moszyńska¹, Marcin Serocki¹, Jarosław Króliczewski¹, Sylwia Bartoszewska², James F. Collawn³, Rafal Bartoszewski¹

- Department of Biology and Pharmaceutical Botany, Medical University of Gdansk, Gdansk, Poland
- ² Department of Inorganic Chemistry, Medical University of Gdansk, Gdansk, Poland
- Department of Cell, Developmental and Integrative Biology, University of Alabama at Birmingham, Birmingham, USA, Birmingham, AL 35233
- * Corresponding author: Rafal Bartoszewski, Department of Biology and Pharmaceutical Botany, Medical University of Gdansk, al. Gen. J. Hallera 107, 80-416 Gdansk, Poland; Tel: 48 58 349 32 14; Fax: 48 58 349 32 11; E-mail: rafalbar@gumed.edu.pl

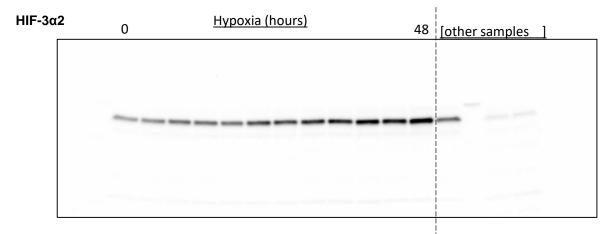
https://dx.doi.org/10.17179/excli2021-4622


This is an Open Access article distributed under the terms of the Creative Commons Attribution License (http://creativecommons.org/licenses/by/4.0/).


Raw data for Figure 1

HUVEC

Replicate 1









HUVEC

Replicate 2







HUVEC


Replicate 3





Actin β




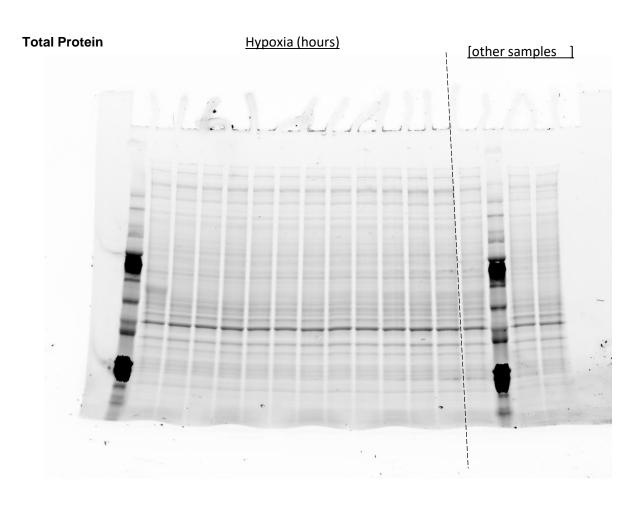


UtMVEC

Replicate 1









UtMVEC

Replicate 2

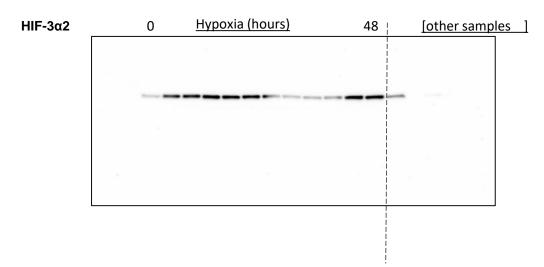








UtMVEC

Replicate 3

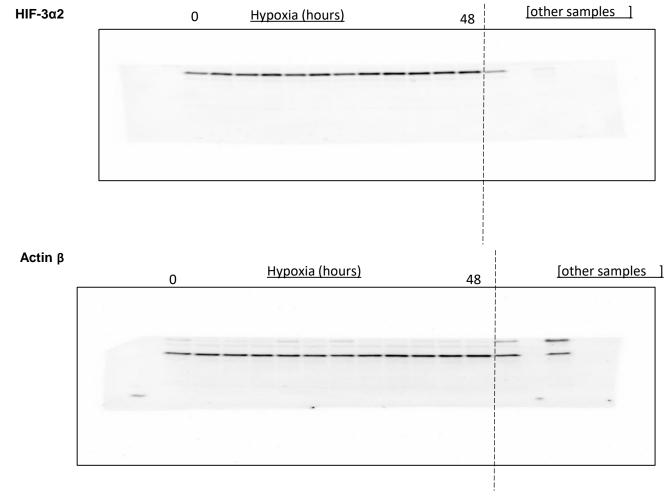







HPAEC

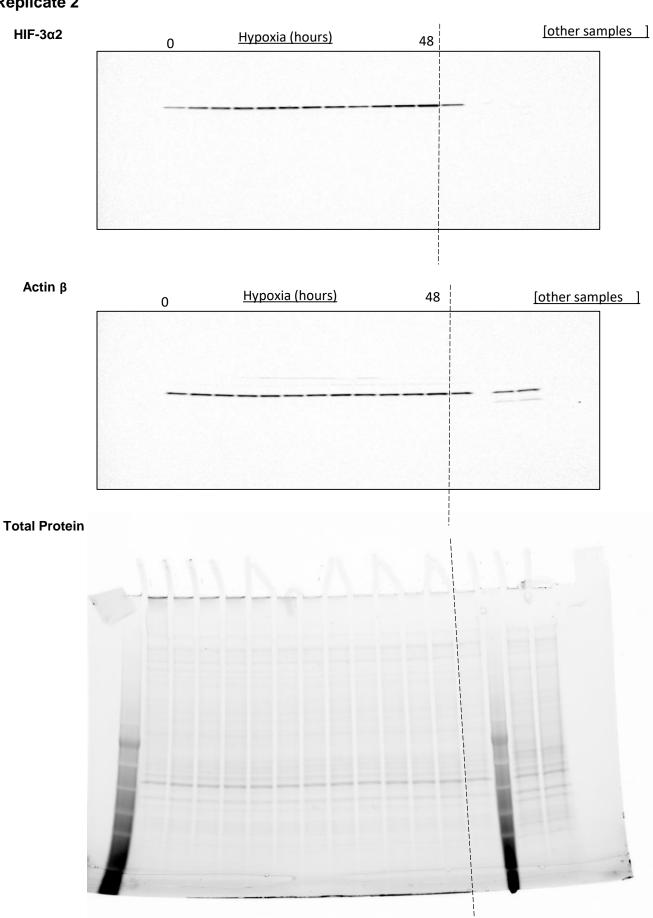
Replicate 1





HPAEC

Replicate 2




HPAEC

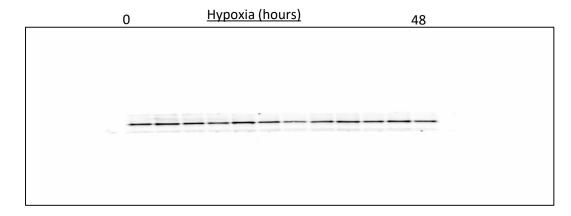
Replicate 3




HIF-3α2



Actin β







HCAEC


Replicate 1

HIF-3α2



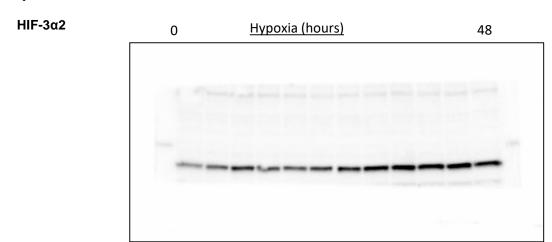
Actin β



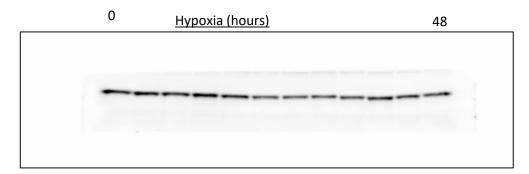


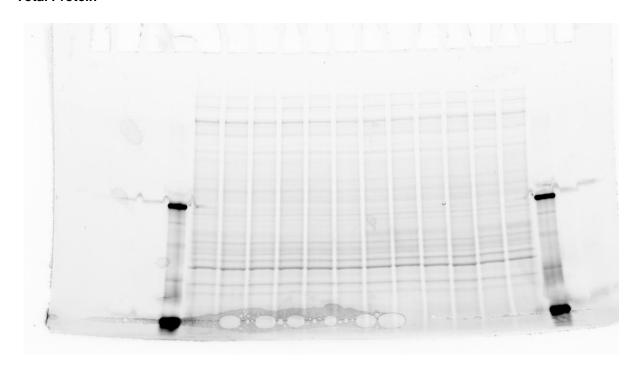
HCAEC

Replicate 2





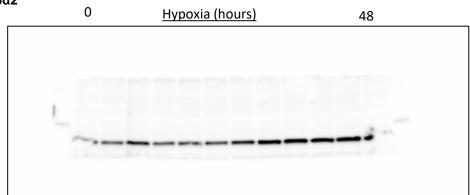




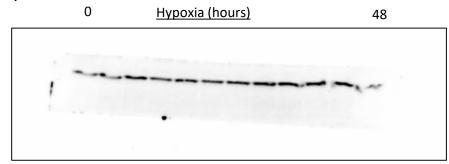
HCAEC


Replicate 3






Actin β






HIAEC

Replicate 1

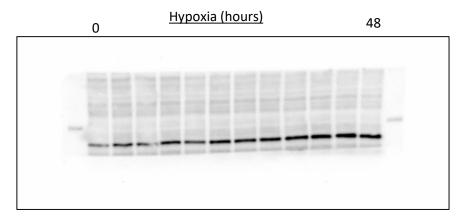




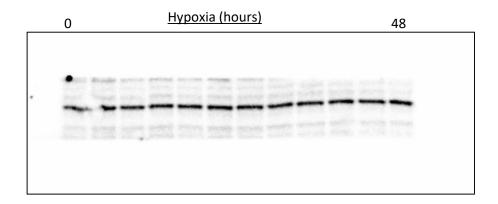
HIAEC


Replicate 2





Actin β

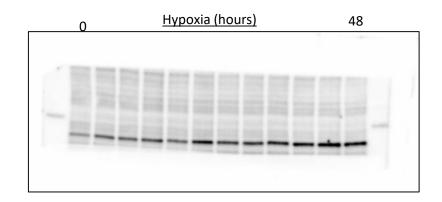




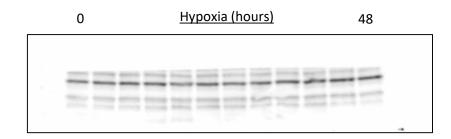
HIAEC


Replicate 3

HIF-3α2



Actin β







HPASMC

Replicate 1

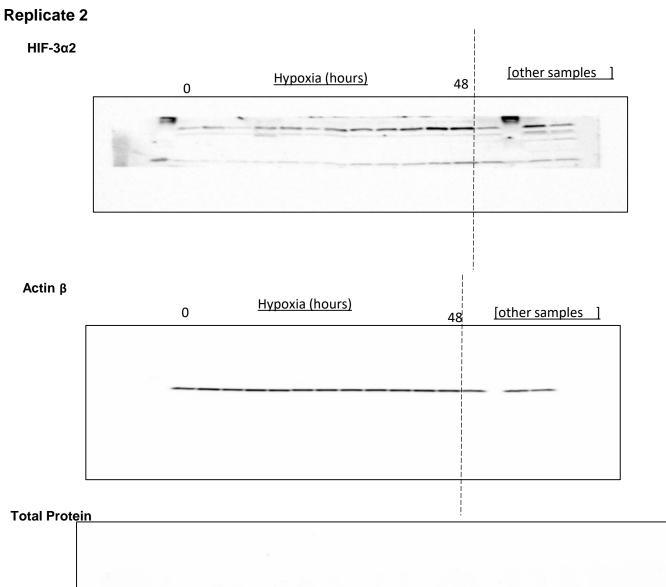







HPASMC

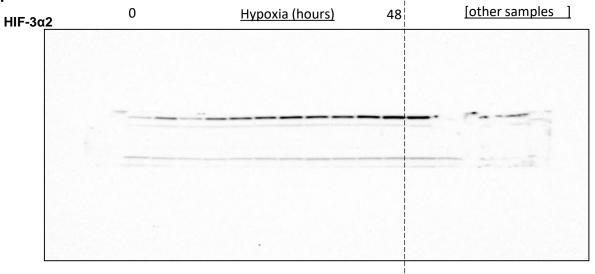


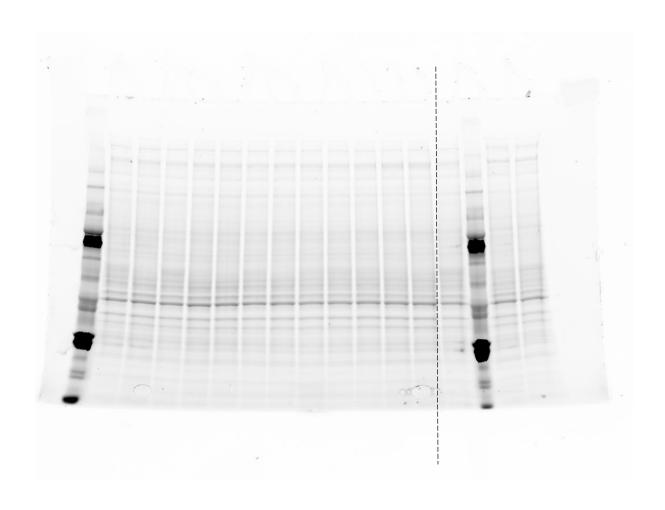




HPASMC

Replicate 3






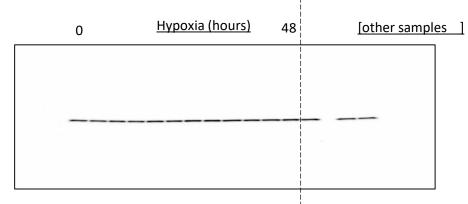
HMVEC-D








Actin β






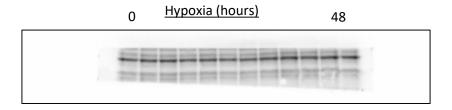
HMVEC-D


Replicate 2

HIF-3α2



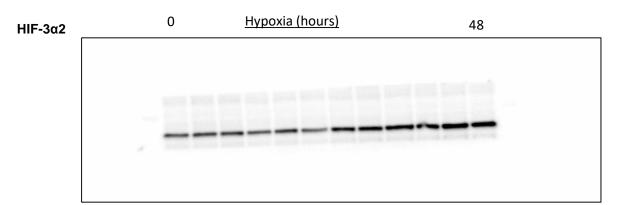
Actin β

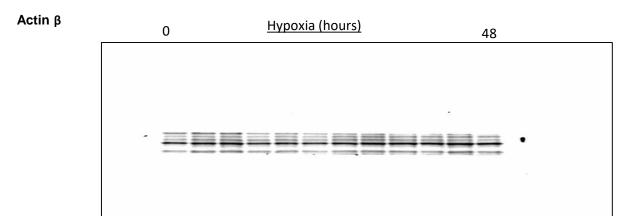





HMVEC-D

Replicate 3









HMVEC-L




HIF-3α2



Actin β

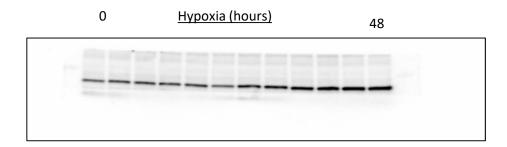





HMVEC-L

Replicate 2

HIF-3α2

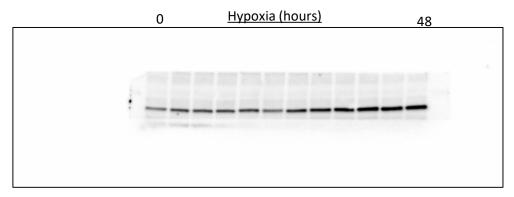




HMVEC-L

Replicate 3

HIF-3α2



Actin β

